TORQUE AMPLIFIERS TYPE UVM...



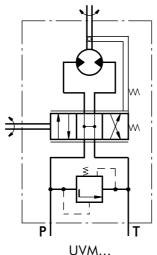
The M+S Hydraulic UVM Torque Amplifiers amplify the applied torque to the control shaft and thus ease the running of various transport vehicles such as:

- -agricultural and wood working machines;
- -road rollers and road cleaning machines;
- -fork-lift trucks and construction machinery;

The totally transferred power in terms of output torque is up to 1,1 kW.

The UVM torque amplifiers with their simple design, consisted of a pump and an amplifier, ensure 40 times higher output torque than the applied one. The amplifying is achieved as follows; by rotating the input shaft to the left or right the spool and the bushing are displaced, and the hydraulic flow enters the system turning the gerotor set, which transfers the already amplified torque to the output shaft.

One advantage of the UVM torque amplifier is that it allows manual steering in cases of engine (pump) failure.



SPECIFICATION DATA

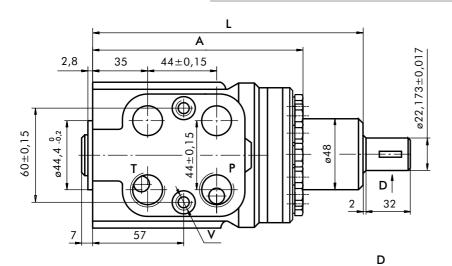
Parameters		Туре	
		UVM 100	UVM 160
Displacement	[cm³/rev]	99,0	158,4
Rated Flow*	[l/min]	10	16
Rated Pressure**	[bar]	70	70
Input Torque	[Nm]	3,55	3,55
Max. Input Torque	[Nm]	20	20
Torque Output at 70 bar.	[Nm]	80	120
Pressure Drop between P and T at Rated Flow,	[bar]	1 2	1,62,5
Max. Speed of Rotation at Rated Flow and Pressure	[RPM]	100	100
Max. Continuous Pressure in Line T	[bar]	20	20
Weight, avg.	[kg]	5,8	6,2

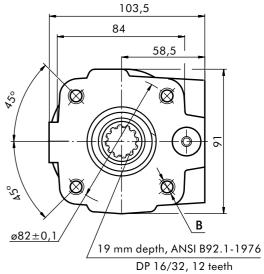
- * Rated Flow at 100 RPM.
- ** Pressure Settings are at Rated Flow (as in the table) and viscosity 21 mm²/s (50° C).



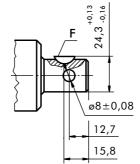


DIMENSIONS AND MOUNTING DATA





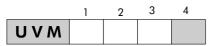
Dimensions		Туре		
		UVM 100	UVM 160	
Α	[mm]	143,3	151,3	
L	[mm]	181,2	189,2	



F: woodruff key 3/16" x 3/4" DIN 6888

c o d e	Ports - P, T	Column Mounting	Port Mounting
	Thread	Thread - B	Thread - V
-	G1/2	4 x M10	2 x M10x1
	17 mm depth	18 mm depth	16 mm depth
A	3/4 - 16 UNF	4 x 3/8 - 16 UNC	2 x 3/8 - 24 UNF
	O-ring 17 mm depth	15,7 mm depth	14,2 mm depth
M	M22x1,5	4 x M10	2 x M10x1
	17 mm depth	18 mm depth	16 mm depth

ORDER CODE



Pos.1 - Displacement code

100 - 99,0 [cm³/rev]

160 - 158,4 [cm³/rev]

Pos.2 - Ports

omit - BSPP (ISO 228)

A - SAE (ANSI B 1.1 - 1982)

M - Metric (ISO 262)

Pos.3 - Option (Paint)*

omit - No Paint

P - Painted

PC - Corrosion Protected Paint

Pos.4 - Design Series

omit - Factory specified

NOTES:

* Colour at customer's request.

The steering units are mangano-phosphatized as standard.